# **LEDSHOPLITE** LED Shoplite



Project:	
Type:	
Catalog #:	



#### STANDARD













The LED shoplite is designed for residential, light commercial and other applications. High-quality luminaire utilizes the latest LED technology for optimal performance and maximized energy efficiency. High-CRI LEDs, high efficacy and long  $L_{70}$  life are all standard. The finely-textured, polycarbonate lens provides an even, uniform light distribution.

#### **FEATURES**

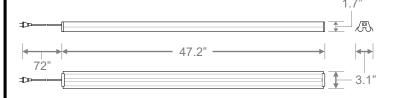
- Available in 4000k (neutral white).\*
- Long-life LEDs provide at least 54,000 hours of operation with at least 70% of initial lumen output (L<sub>70</sub>).\*\*
- Provides 4,203 lumens, and draws 38 watts (110 lumens per watt).\*
- Uniform illumination with no visible LED pixilation.
- 120 AC voltage (50-60Hz) is standard.
- Five-foot AC power cord is standard. Connects up to eight shoplites.
- Mounts using standard, 3-foot chains.
- On/off pull-chain (18" long) is standard.
- Power factor > 0.90.
- Total harmonic distortion < 20%.</li>
- Color rendering index > 80.
- Polycarbonate lens.

## Contact factory for other color temperatures and lumen packages. $^{*}L_{70}$ hours are IES TM-21-11 calculated hours.

#### **WARRANTY & LISTINGS**

- cETLus for damp locations.
- Suitable for ambient temperatures from -20°C to 40°C (-4°F to 104°F).
- Complies with RoHS (Restriction on Hazardous Substances) requirements.
- Complies with FCC Part 15, class B.
- Complies with ANSI/IEEE C62.41, surge immunity protection (2.5kV).
- 5-year warranty of all electronics and housing.

#### **DIMENSIONS**



Weight: 1.5 lbs.

#### ORDERING INFORMATION

Example: LEDSHOPLITE-40W-4K

Model	Watts	Color Temperature	Lumens	Lumens Per Watt (LPW)	
LEDSHOPLITE	40W	4K = 4000k	4,203	110	

# **LEDSHOPLITE** LED Shoplite



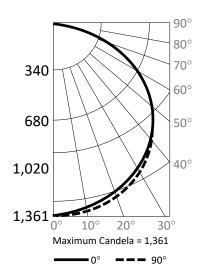
### **ELECTRICAL DATA**

Model	Color Temperature	CRI <sup>1</sup>	Luminaire Lumens	Luminaire Watts	Lumens Per Watt	Input Voltage <sup>2</sup>	Input Current (A)	Power Factor	THD <sup>3</sup>	L <sub>70</sub> Hours <sup>4</sup>
LEDSHOPLITE-40W-4K	4000k	> 80	4,203	38	110	120	0.32	> 0.90	< 20%	<u>&gt;</u> 54,000

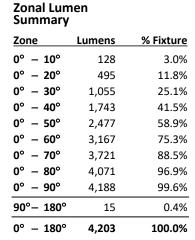
<sup>&</sup>lt;sup>1</sup> Color rendering index.

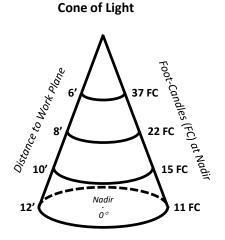
#### **PHOTOMETRIC DATA**

### LEDSHOPLITE-40W-4K (4,203 Lumens)



Candlepower Summary						
	0°	90°				
0°	1,361	1,361				
10°	1,301	1,333				
20°	1,194	1,273				
30°	1,052	1,194				
40°	887	1,094				
50°	712	940				
60°	531	713				
70°	351	435				
80°	192	133				
90°	68	1				





<sup>&</sup>lt;sup>2</sup> All 50-60Hz.

<sup>&</sup>lt;sup>3</sup> Total harmonic distortion.

 $<sup>^4</sup>$  L $_{70}$  refers to the number of hours at which lumen output declines to 70% of the initial level. L $_{70}$  hours are IES TM-21-11 calculated hours.